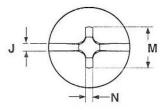
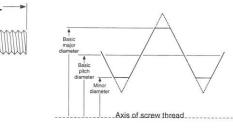


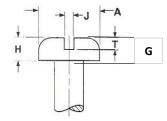
Phone 800-521-7326

Fax 770-745-1333

Pan Head Machine Screw







													4	ŀ	н		J		т	Ν	1	G	N	
	Size and		Series Designation	Allowance			Pitch Diameter			Tensile Strength,	Stress	Head Diameter		Head Height		Slot Width		Slot Depth		Dimension		of Recess		Phillips
Peco	Threads Per										Area									Diameter		Depth	Width	Bit Size
Catalog#	Inc	h	-		Min	Max	Min		Tolerance		Inches ²	Min	Max	Min	Max	Min	Max	Min	Max	Min	Max	Max	Min	
See Section Three of Our Catalog	4-40	0.112	UNC	.0008	.1061	.1112	.0925	.0950	.0025	360	0.00604	.205	.219	.058	.068	.031	.039	.030	.040	.109	.122	.078	.019	1
	5-40	0.125	UNC	.0008	.1191	.1242	.1054	.1080	.0026	470	0.00796	.231	.245	.065	.075	.035	.043	.034	.045	.145	.158	.083	.028	2
	6-32	0.138	UNC	.0008	.1312	.1372	.1141	.1169	.0028	550	0.00909	.256	.270	.072	.082	.039	.048	.037	.050	.153	.166	.091	.028	2
	8-32	0.164	UNC	.0009	.1571	.1631	.1399	.1428	.0029	850	0.0140	.306	.322	.085	.096	.045	.054	.045	.058	.169	.182	.108	.030	2
		0.190	UNC	.0010	.1818	.1890	.1586	.1619	.0033	1050	0.0175	.357	.373	.099	.110	.050	.060	.053	.068	.186	.199	.124	.031	2
		0.190	UNF	.0009	.1831	.1891	.1658	.1688	.0030	1200	0.0200	.357	.373	.099	.110	.050	.060	.053	.068	.186	.199	.124	.031	2
		0.216		.0010	.2078	.2150	.1845	.1879	.0034	1450	0.0242	.407	.425	.112	.125	.056	.067	.061	.077	.246	.259	.141	.034	3
	1/4-20			.0011	.2408	.2489	.2127	.2164	.0037	1900	0.0318	.473	.492	.130	.144	.064	.075	.070	.087	.268	.281	.161	.036	3
	1/4-28		UNF	.0010	.2425	.2490	.2225	.2258	.0033	2200 3150	0.0364	.473	.492 .615	.130	.144	.064	.075	.070	.087	.268	.281	.161 .193	.036	3
								-						.102	-								.059	4
	3/8-16 0.375 UNC .0013 .3643 .3737 .3287 .3331 .0044 4650 0.0775 .716 .740 .195 .212 .081 .094 .100 .124 .376 .389 .233										.233	.065	4											
				Screw Size																				
	Tolerance o		Length L			Up To 1/2"					Over 1/2" to 1"				Over 1" to 2'						Over 2"			
				4 - 12		-0.02					-0.03				-0.06					-0.09				
				1/4 - 3/4		-0.03					-0.03				-0.06					-0.09				
	**Tensile strength is based off of 60,000 psi. and only apply to carbon steel screws. Hex and Hex Washer Head machine screws of adequate length may be wedge tensile tested. Other head styles can be a											n be axial	tensile te	ested.										
	ANSI B18.6.3																							
	Material Hardness									AISI 1006	5 - 1022 c	or equiv	alent S	teel or S	Stainles	s SAE 18	-8 Stair	less St	eel Pass	ivated				
											Steel:	Rockw	ell B70	- B100	- Stainl	ess: Roc	kwell B	85 - B9	95					
	Tensile Strength						nd 5 di	ametei	and leng	ths shorte	er than 1,	/2" are	not sub	jet to t	ensile te	esting. S	teel: 60	,000 p	si. minir	num - S	tainless:	80,000	psi min	imum

Peco Fasteners specification sheets are a reference guide to help in the selection of fasteners. Peco has made every effort to ensure the accuracy of the information. However, Peco Fasteners is not responsible for any errors that may be contained within these sheets. Peco Fasteners makes no claim of warranty in the accuracy of this information. Users of this information are solely responsible for protecting themselves against liability. It is solely the responsibility of the purchasers and users of these fasteners to consult with Engineers that are experts in an applicable field. Peco Fasteners is not responsible for any damage due to these specification sheets.

9/4/2014